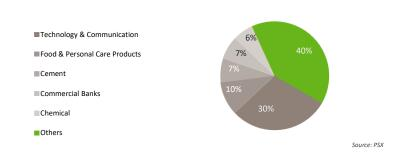
MARKET WRAP

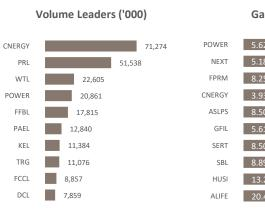
KSE-100 Index		KSE-All Index		KSE-30 Index		KMI-30 Index		KMI-All Index	
252 mn 51,920.27	▲ 0.85% 437.35	453 mn 34,558.22	▲ 0.86%293.01	91 mn 17,782.11	▲ 0.75%131.95	158 mn 88,224.74	▲ 0.90%789.27	309 mn 25,296.96	0.86%216.04

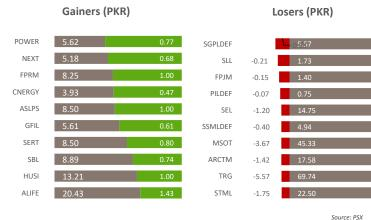
Market Summary

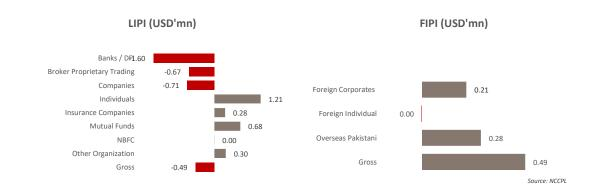
The stock market on Tuesday Surged over 400 points and concluded the session in the green zone amid improved corporate profitability and the government's decision to increase gas tariffs, which is anticipated to enhance the profitability of the energy sector. The Benchmark KSE-100 index made an intra-day high and low at 52,088.70 (606 points) and 51,508.57 (25 points) respectively while closed at 51,920.27 by gaining 437 points. PKR in today's interbank depreciated by Rs0.52 against USD and closed at Rs281.47. The value of shares traded during the day was Rs 15.618 billion. Market capitalization stood at around Rs7.551 trillion. Overall, trading volumes for the day increased to 453 million shares compared with Monday's tally of 286 million. CNERGY was the volume leader with 71.3 million shares, gaining Rs0.47 to close at Rs3.93. It was followed by PRL with 51.5 million shares, losing Rs0.01 to close at Rs1.28.



Overall Sector Turnover (%)









PORTFOLIO INVESTMENTS (SECTOR WISE)



(USD' mn)

		Cement	Banks	Fertilizer	Food	E&P	ОМС	Power	Tech	Textile	Others	Gross
	Banks / DFI	0.12	-0.36	-0.47	0.02	0.13	-0.04	0.01	-0.07	-0.07	-0.88	-1.60
	Broker Proprietary Trading	-0.04	-0.04	-0.05	-0.01	-0.18	-0.11	0.03	-0.05	-0.32	0.10	-0.67
	Companies	0.11	0.13	0.01	0.01	0.02	-0.20	0.06	-0.96	0.00	0.12	-0.71
LIPI	Individuals	-0.42	0.15	-0.50	-0.03	0.16	-0.85	0.09	0.94	0.54	1.14	1.21
Portfolio	Insurance Companies	0.01	0.02	0.79	0.00	-0.05	-0.01	0.02	-0.00	-0.51	0.01	0.28
	Mutual Funds	0.28	-0.34	0.20	0.00	-0.19	0.66	-0.09	0.01	0.26	-0.10	0.68
	NBFC	0.00	-0.00	-0.00	-	-	0.00	-0.00	-0.00	0.00	0.00	0.00
	Other Organization	-0.18	0.29	0.09	-	0.11	0.08	0.02	0.03	0.03	-0.17	0.30
	LIPI Total	-0.12	-0.16	0.07	-0.01	-0.01	-0.47	0.14	-0.10	-0.06	0.23	-0.49

(USD' mn)

		Cement	Banks	Fertilizer	Food	E&P	ОМС	Power	Tech	Textile	Others	Gross
FIPI Portfolio	Foreign Corporates	0.04	0.13	-0.04	-	-0.03	0.08	-	0.05	-	-0.02	0.21
	Foreign Individual	-0.00	-	-	-	-	-	-	0.00	-	-0.00	-0.00
	Overseas Pakistani	0.08	0.03	-0.03	0.01	0.04	0.38	-0.14	0.05	0.06	-0.21	0.28
	Total	0.12	0.16	-0.07	0.01	0.01	0.47	-0.14	0.10	0.06	-0.23	0.49

Source: NCCPL

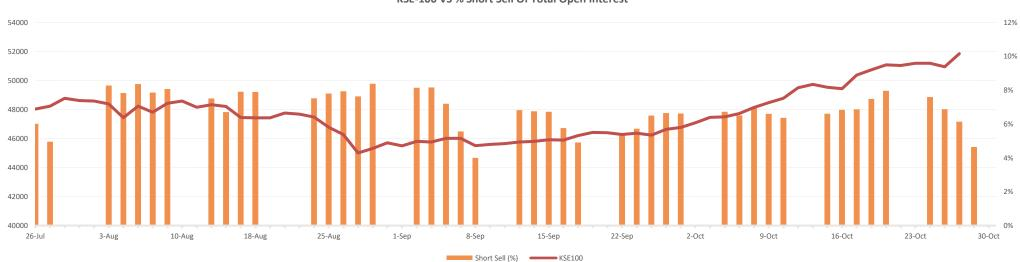
INSIDER TRANSACTIONS



Sr. No.	Transaction Date	Symbol	Insider Name	Designation	Buy	Sell	Avg. Rate	Net Shares	Net Value
1	30/Oct/23	CHAS	Mr. Abbas Sarfaraz Khan	Non-Executive Director	5,000	-	55.37	5,000	276,850
2	30/Oct/23	IBFL	Ibrahim Holdings (Pvt.) Limited	Substantial Shareholder	52,100	-	291.67	52,100	15,238,000
3	27/Oct/23	PTL	Javed Masud	Independent Director	2,000	-	30.10	2,000	60,200
4	27/Oct/23	SAZEW	Mr. Taha Mahmood	Independent Director	18,500	-	152.27	18,500	2,816,995

FUTURES OPEN INTEREST





KSE-100 V	S % Short Sell	Of Total Open	Interest
-----------	----------------	---------------	----------

Top 10 Short Sold Scrips	Short Sell Volume ('000)	% Of Open Interest	% Of Free Float	Last Day Short Sell Vol. ('000)	Change (%)
TREET-NOVB	733	95.51%	0.91%	725	1.1% 🔺
ATRL-NOVB	1,536	64.49%	3.60%	1,539	0.2% 🔻
PSMC-NOV	174	54.98%	0.80%	139	25.1% 🔺
PIOC-NOV	550	40.30%	0.48%	477	15.2% 🔺
NRL-NOV	373	19.70%	1.42%	339	9.9% 🔺
DFML-NOV	464	18.93%	0.84%	229	102.8% 🔺
AIRLINK-NOVB	1,190	16.64%	1.20%	634	87.7% 🔺
PRL-NOV	2,238	13.24%	1.00%	1,047	113.8% 🔺
MLCF-NOV	1,171	12.57%	0.24%	1,118	4.7% 🔺
DGKC-NOV	432	10.33%	0.20%	322	33.9% 🔺
Source: DPS					

Monday, October 30, 2023

DISCLAIMER

This report has been prepared by Abbasi & Company (Private) Limited and is provided for information purposes only. Under no -circumstances, this is to be used or considered as an offer to sell or solicitation of any offer to buy. While reasonable care has been taken to ensure that the information contained therein is not untrue or misleading at the time of publication, we make no representation as to its accuracy or completeness and it should not be relied upon as such. From time to time, Abbasi & Company (Private) Limited and or any of its officers or directors may, as permitted by applicable laws, have a position, or otherwise be interested in any transaction, in any securities directly or indirectly subject of this report. This report is provided only for the information of professional advisers who are expected to make their own investment decisions without undue reliance on this report. Investments in capital markets are subject to market risk and Abbasi & Company (Private) Limited accepts no rely upon their own judgment and accumen before making any investment. The views expressed in this report are those of Abbasi & Company (Private) Limited Research Department and do not necessarily reflect those of the company or its directors. Abbasi & Company (Private) Limited ara ny officers, directors, associates or close relatives do not have a financial interest in the securities of the subject company to an amount exceeding 1% of the value of the securities of the subject company at the time of susance of this report. Abbasi & Company (Private) Limited or any officers, directors, associates or close relatives are not currently serving or have served in the past three years as a director or officer of the subject company. Abbasi & Company (Private) Limited or any officers, directors, associates or close relatives are not currently serving or have served in the past three years as a director or officer of the subject company. Abbasi & Company (Private) Limited or any officers, directors, associates or close relati

VALIDITY OF THE PUBLICATION OR REPORT

The information may be subject to change without notice, its accuracy is not guaranteed, it may be incomplete or condensed and it may not contain all material information concerning the company, jurisdiction or financial instruments referred to in this report. The valuations, opinions, estimates, forecasts, ratings or risk assessments herein constitutes a judgment as of the date of this report and were based upon several estimates and assumptions and are inherently subject to significant uncertainties and contingencies. It can be expected that one or more of the estimates on which the valuations, opinions, estimates, forecasts, ratings or risk assessments were based will not materialize or will vary significantly from actual results. Therefore, the inclusion of the valuations, opinions, estimates, forecasts, ratings or risk assessments described herein is not to be relied upon as a representation and/or warranty by Abbasi & Company (Private) Limited and/or its other associated and affiliated companies, that:

- I. Such valuations, opinions, estimates, forecasts, ratings or risk assessments or their underlying assumptions will be achieved, and
- II. There is any assurance that future results or events will be consistent with any such valuations, opinions, estimates, forecasts, ratings or risk assessments stated therein

DEFINITION OF TERMS

ТР	Target Price	DDM	Dividend Discount Model	FCF	Free Cash Flows
FCFE	Free Cash Flows to Equity	FCFF	Free Cash Flows to Firm	DCF	Discounted Cash Flows
PE	Price to Earnings Ratio	PB	Price to Book Ratio	BVPS	Book Value Per Share
EPS	Earnings Per Share	DPS	Dividend Per Share	ROE	Return of Equity
ROA	Return on Assets	SOTP	Sum of the Parts	JPB	Justified Price to Book

Ratings are updated to account for any development impacting the economy/sector/company, changes in analysts' assumptions or a combination of these factors.

VALUATION METHODOLOGY

To arrive at our Target Price, Abbasi & Company (Private) Limited uses different valuation methods which include:

- I. Discounted Cash Flow Model
- II. Dividend Discount Model
- III. Relative Valuation Model
- IV. Sum of Parts Valuation

PREPARED BY

Haroon Abdul Razzaq Phone: (+92) 42 38302028 Ext: 116 Email: haroon@abbasiandcompany.com

RESEARCH DEPARTMENT

6 - Shadman, Lahore Phone: (+92) 42 38302028; Ext: 116, 117 Email: research@abbasiandcompany.com web: www.abbasiandcompany.com

HEAD OFFICE

6 - Shadman, Lahore Phone: (+92) 42 38302028 Email: support@abbasiandcompany.com web: www.abbasiandcompany.com